



### Table of Contents

I	ABOUT LUMA	4
		-
	INSTALL LUMA	6
	Get started	7
	Get the Luma app	8
	Create an account	9
	Customize for your home	10
	Set up first Luma	11
	Set up other Lumas	12
I	WIFI	14
	Surround WiFi	15

l	DEVICE PRIORITIZATION	16
i	SECURITY	18
	Cybersecurity	19
	Guest network	20
I,	CONTROL	22
	User profiles	23
I	TECH SPECS	24
ī.	GET IN TOUCH	26

### Hello, Luma

**THESE INTELLIGENT LITTLE LUMAS WORK TOGETHER** to create the perfect WiFi network for your home. And of course, for you. Luma gives you the fastest WiFi everywhere. From the smallest apartment to the biggest of homes, so many things can be affecting your signal strength. Luma automatically sets up a mesh network that's customized to your unique home, and it's smart enough to keep that network running at full speed, full-time. All on its own.



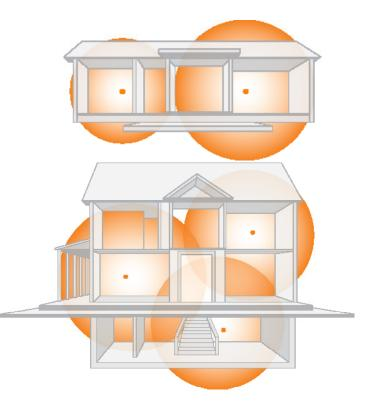
### Better WiFi. Better everything.

#### NO MATTER THE SIZE OR SHAPE OF YOUR HOME,

these Lumas will go to any length to create a customized network that fills each and every room with fast WiFi.

**LUMA SECURES YOUR DEVICES,** neutralizes any threats automatically, and keeps you in control of your network.

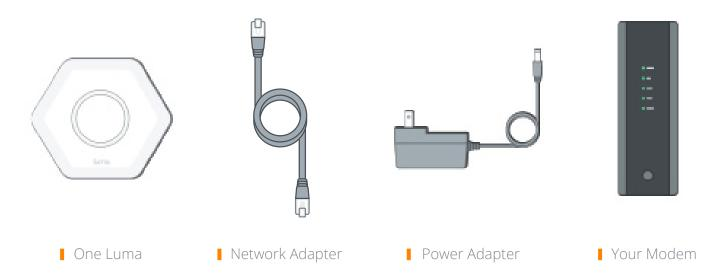
**PAUSE THE INTERNET,** set house rules for your network, and even make sure the kids are safe online. All from our app.





### Get started

**TO GET STARTED** you'll need the following items:



## Get the Luma app

Once you download the app, it's easy. You'll be guided through each step of setting up a Surround WiFi system that's tailored to you and your home.

#### **ON YOUR IPHONE**

- 1. Go to the App Store.
- 2. Search and install Luma Surround WiFi app.



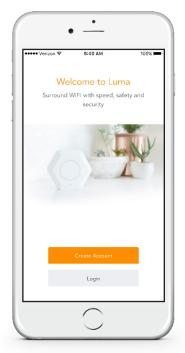
#### ON YOUR ANDROID

- 1. Go to the Google Play Store.
- 2. Search and install Luma.

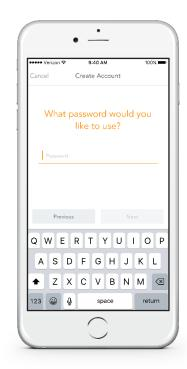


### Create an account

#### **WELCOME** to the Luma app.



••••• Verizon 🗢	9:40 AM	100%)
Cancel	Create Account	:
What's	your email a	address?
Email add		
Previor	15	
	RTYL	
QWE		10
Q W E A S [	RTYL	J I O
Q W E A S [	R T Y L D F G H C V B	J I O



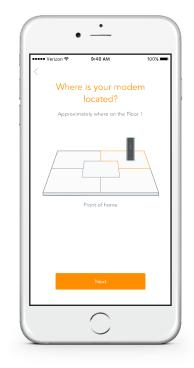
# Customize for your home

**A MESH NETWORK** is only as good as the placement of the access points.

Only Luma helps you do this.

• Verizon 🗢	9:40 AM	100%
	ady to exper urround WiF	
Choose how	many Lumas would setup	you like to
3 Lumas		$\langle q \langle c \rangle$
Other Amo	unt	1
	Get Started	

🐽 Verizon 🗢	9:40 AM	100%
	nize Surrour	
to	or your hom	ie
This will h	elp Luma create yo home network.	ur perfect
Home type		
Single	Apartment	Townhouse
family	or condo	or other
Number of floo	rs	
1 2	3	4 5+
	3	4 5+
All flo	ors including base	
	Next	
	0	



# Set up the first Luma

PICK A NAME FOR YOUR NETWORK, plug Luma into your modem, and connect

Luma to power. Then restart your modem.

/	9:40 AM	100%)
<		
Setu	ıp WiFi netw	ork
Network Name	2	
Luma WiFi		0
Password		
Password		Hide
	u don't mind sharing	with guests
0 W E	R T Y U	IOF
QWE		
	F G H .	JKL
ASD	FGH,	
ASD	FGH,	





### Set up other Lumas

**THE LUMA APP** will guide you, and tell you exactly where to place your next Lumas for optimal performance.









# HOME IS WHERE YOUR WI-FI CONNECTS AUTOMATICALLY.



### Surround WiFi

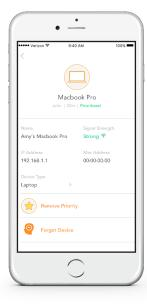
#### YOUR HOME. YOUR NETWORK.

These powerful little Lumas work together to create an outrageously-fast, ultra-secure Surround WiFi network that's customized for your home.

WiFi you'll love



#### **PRIORITIZE** devices



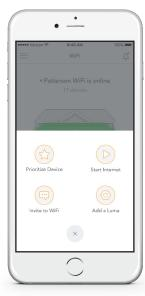
#### **ADVANCED** network settings

••••• Verizon 😤	9:40 AM	100% 🗖
<	Advanced	
Static DHCP L		
and Port Forwardi	ng	
UPnP Universal Plug and	Play	
IGMP Snoopir	ng	
	-	

# Device prioritization (QoS)

#### MAXIMUM BANDWIDTH.

Now you are in complete control of which device receives priority preference of the fastest connection on your Luma network.



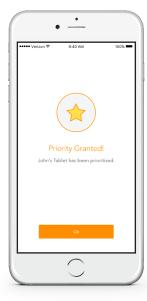
#### **PRIORITIZE** device

#### **PRIORITIZATION** confirmation



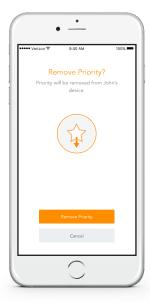
#### **POWER TO PRIORITIZE.**

Luma QoS feature gives you the power to prioritize internet traffic for the device of your choosing.



#### **PRIORITY** granted

#### **PRIORITY** removed



### Security

#### **KEEP A CLOSE, PRIVATE NETWORK.**

Luma automatically protects every device on your network from all of the cyber threats you'd rather not think about.

- Cybersecurity
- Guest network



# Cybersecurity

#### **KEEP YOUR NETWORK SAFE.**

Luma protects your network 24/7 while you think about better things.

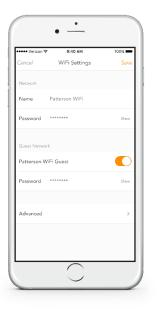
🚥 Verizon 🗢	9:40 AM	100%
=	Security	Ą
Ne	twork Secu	re
	•	
<b>1,23</b> Events scar		<b>6</b> rns found
John was blocked movie.com 25 minutes ago	from visiting	
2 days ag		2 8
WiFi Security	Control T	hings Instant View

Verizon	9:40 AM	100% 💻
<		U
Botnet Atta	ack	
attempting to	detected a Botne access your netw odating your anti-	ork. We
Device Name	John	's Macbook Pr
Category		Botnet Attac
Time Detected	2016-09-19 09	34AM (2d ago
Domain	comunidad	lefotos.qipim.r
Assigned To		Joh
X Dismiss	Alert	

### Create a guest network

TURN ON guest network

**CLICK** "Invite to WiFi"





# **A TEXT MESSAGE** is sent to your guest with the network password

New Message Canc Te:  Please join my Luma Network: Patterson WiFi Guest Passwori Pattnet123 san		9:40 AM	100% 💻
Please join my Luma Network: Patterson WiFi Guest		New Message	Canc
Patterson WiFi Guest	To:		Œ
	Patters Passwo	on WiFi Guest	Sen
ASDFGHJKL	Patters Passwo Q W E	on WiFi Guest ord: Pattnet123	Sen
A S D F G H J K L Z X C V B N M (2)	Q W E	on WiFi Guest ord: Pattnet123 R T Y U F G H J	Sen I O F K L



### Control

Your network, your rules. With a simple tap, you can pause the internet, filter what your kids are looking at online, and even set some house rules for your network.

- User Profiles
  - Pause the Internet
  - Daily Time Limits
  - Content Filtering



### Create and customize user profiles

**INDIVIDUAL POLICIES** can be set to make sure your kids see age appropriate content on the internet and make sure they stay safe.

**PAUSE** a user



**SET** age appropriate policies



### Tech specs

### WIRELESS

IEEE 802.11 a/b/g/n/ac

Simultaneous dual-band 2.4GHz and 5GHz Bluetooth 4.0 with low energy bluetooth Surround WiFi enabled

### PORTS

Two Gigabit ethernet ports of WAN and LAN USB 2 port

### **SYSTEM**

Quad-core processor LED tri-color light ring

### COMPATIBILITY

NAT, DHCP, VPN Passthrough

### ENCRYPTION

WiFi Protected Access (WPA/WPA2)

### IN THE BOX

Luma Power adapter

Ethernet cable

Quick start guide



## Get in touch

If you need technical assistance or have any questions, our support specialists are available to help.

7 DAYS A WEEK 8:00am - 2:00am EST 800.684.LUMA support@getluma.com







**GETLUMA.COM** | © 2016 LUMA HOME INC.